

Quarterly Performance Update

Q1 FY-16

Kaya Limited





Disclaimer

This investor presentation has been prepared by Kaya Limited ("Kaya") and does not constitute a prospectus or placement memorandum or an offer to acquire any securities. This presentation or any other documentation or information (or any part thereof) delivered or supplied should not be deemed to constitute an offer.

No representation or warranty, express or implied is made as to, and no reliance should be placed on, the fairness, accuracy, completeness or correctness of such information or opinions contained herein. The information contained in this presentation is only current as of its date. Certain statements made in this presentation may not be based on historical information or facts and may be "forward looking statements", including those relating to the general business plans and strategy of Kaya, its future financial condition and growth prospects, future developments in its industry. These forward-looking statements involve a number of risks, uncertainties and other factors that could cause actual results, opportunities and growth potential to differ materially from those suggested by the forward-looking statements. These risks and uncertainties include, but are not limited to risks with respect to its skin care business.

Kaya may alter, modify or otherwise change in any manner the content of this presentation, without obligation to notify any person of such revision or changes. This presentation cannot be copied and disseminated in any manner.

No person is authorized to give any information or to make any representation not contained in and not consistent with this presentation and, if given or made, such information or representation must not be relied upon as having been authorized by or on behalf of Kaya.



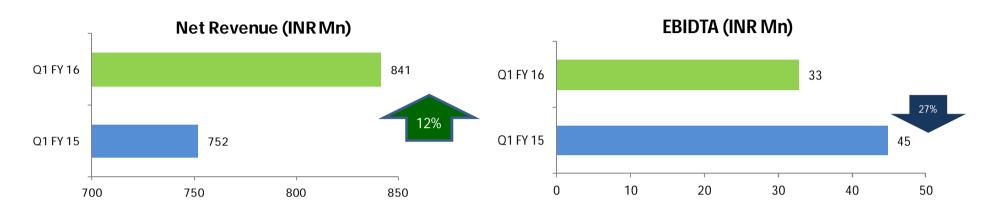
Kaya Group : Key Highlights – Q1 FY 16

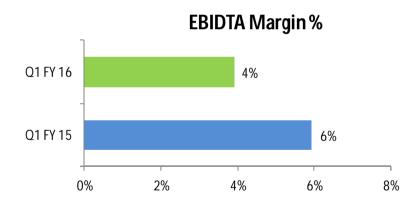
- Net Revenue for Q1 FY 16 has grown by 12%. Same store growth (SSG) is 7%.
- EBIDTA of INR 33 Mn (4%) compared to EBIDTA of INR 45 Mn (6%) in Q1 FY 15.
 - Non recurring expenses like ESOP, consumer research amounting to INR 11 Mn has been excluded
- Like to like EBIDTA (Excluding expansion & non recurring expenses) is INR 46 Mn (6% of NR), growth of 5%
- **PAT** at INR 14 Mn (2%) as compared to INR 54 Mn (7%) in Q1 FY 15.
 - Like to Like PAT (Excluding expansion & non recurring expenses) is INR 43 Mn (5%) vs INR 54 Mn (7%) in Q1 FY 15
 - Additional depreciation of INR 13 Mn (growth of 56%) on account of investments in existing clinics and Expansion.
 - Exception of INR (4.8) crs pertaining to KME SPA cancellation compensation has been excluded in Q1 FY 15 PAT

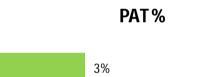


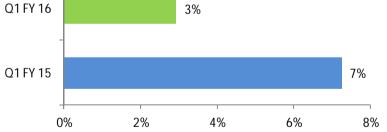


Financial Summary – Q1 FY16









- EBIDTA and PAT margins in Q1 FY 16 is impacted by New clinics / skin bars openings.
- Non recurring expenses like ESOP, consumer research amounting to INR 11 Mn has been excluded



Kaya India Region



yC clinic

love what you see™

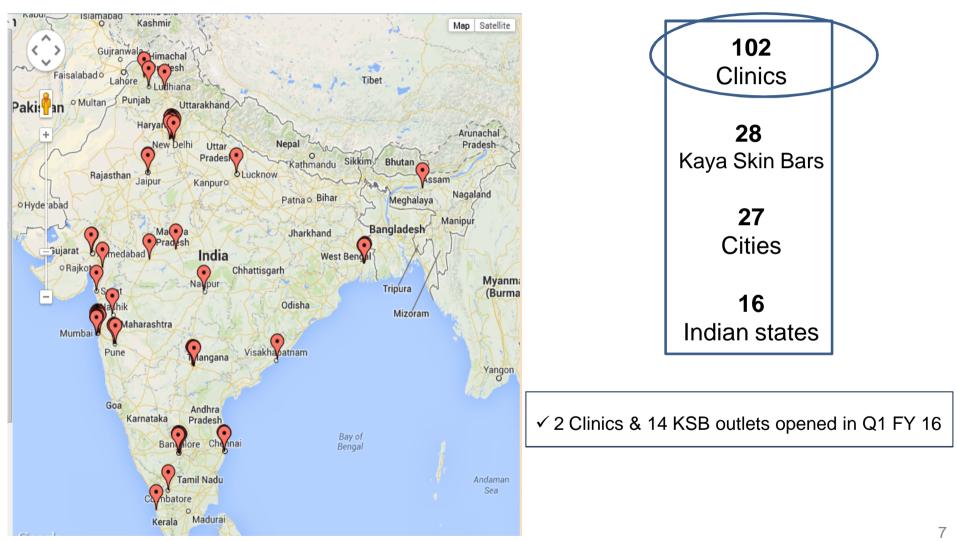
Kaya India : Key Highlights

- Net Revenue for Q1 FY 16 has grown by 10%. Same store growth (SSG) is 4%.
- Customer count grew by 3% (SSG: -8)%) & Ticket size grew by 7% (SSG: 11%) over Q1 FY 15.
- EBIDTA INR (28) Mn (-7% of NR) compared to EBIDTA of INR.(1) Mn (-0.2% to NR) in Q1 LY.
 - Non recurring expenses like ESOP, consumer research amounts to INR 5 Mn has been excluded
 - Like to Like EBIDTA (Excluding expansion and non recurring expenses) at INR (12) Mn (-3% of NR)
- PAT is INR (19) Mn (-5% of NR) against LY Q1 profit of INR.21 Mn (5% of NR)
 - Additional depreciation of INR 8 Mn (growth of 62%) on account of investments in existing clinics and Expansion
 - Other Income has reduced on account of utilization in Surplus funds and reduction in Yield
- **Ecommerce** grew by 91% over Q1 LY, contributing 7% of overall product sales as compared to 4% in Q1 FY 15
- Loyalty contribution has increased to 84.3% in Q1 FY 16 of revenue as compared to 83.9% in Q4 FY 15.
- Key Initiatives :
 - New technology investment done in June, to improve penetration across clinics in coming quarters.
 - 2 new clinics opened in Q1 FY 16 totalling to 102; 14 new KSB (Stores / Kiosk / SIS / Counters) opened in Q1 FY 16
 - 2 New Products introduced in categories of Body care & Hair wash
 - Organizational structural Changes to facilitate improved customer centric behavior & response

SSG: Same store growth



Our Presence and still expanding...



The picture above just gives an idea of location and don't represent exact scale



New Clinics Opened

- Location : Banshankari, Bangalore
- Opening Date : 25th May 2015
- Location : Mira Road, Mumbai
- Opening Date : 05th June 2015









New KSB Opened

KSB Indiranagar, Bangalore 23th April 2015

Shoppers Stop Bangalore Intl Airport 23th April 2015

> KSB Juhu Tara, Mumbai 01st May 2015

Brigade Road, Bangalore 23rd June 2015

Koramangala, Bangalore 23rd June 2015

Jayanagar, Bangalore 23rd June 2015

Orion Mall, Bangalore 23rd June 2015





New KSB Opened

HRBR Layout, Bangalore 23rd June 2015

Comml ST4, Bangalore 23rd June 2015

BTM Layout2, Bangalore 23rd June 2015

Sanjay Nagar, Bangalore 23rd June 2015

Religare Wellness-Hauz Khas, Delhi 25th June 2015

Religare Wellness-KHAN MKT, Delhi 25th June 2015

Religare Wellness-Defence Colony, Delhi 25th June 2015



10



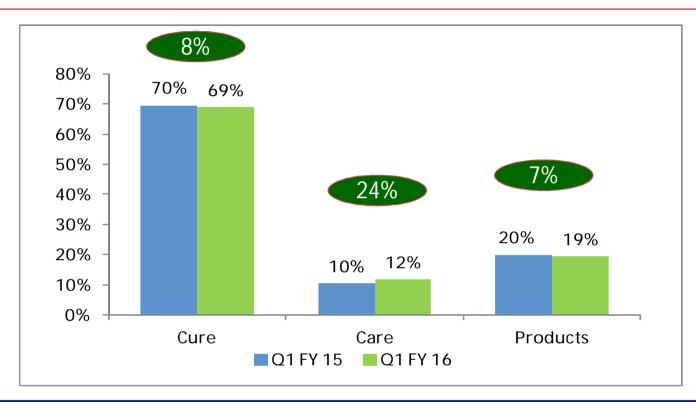
Operational Indicators – India



- Customer count grew by 3% over LY. (SSG: (8)%)
- Ticket size grew by 7% majorly due to value growth. (SSG: 11%)
 - Technology investment have helped to improve the Ticket size



Category Mix % - India



- Cure category has grown by 8% (SSG: 3%) in Q1 FY 16
- Care vertical grew by 24% (SSG: 17%) backed by PAN India Introduction of New Beauty Facials.
- Product category grew by 7% (SSG: (8)%) in Q1 FY 16.
 - De-growth is on account of temporary discontinuation of two products; expected to re-launch in Q3 FY 16



Kaya Middle East Region

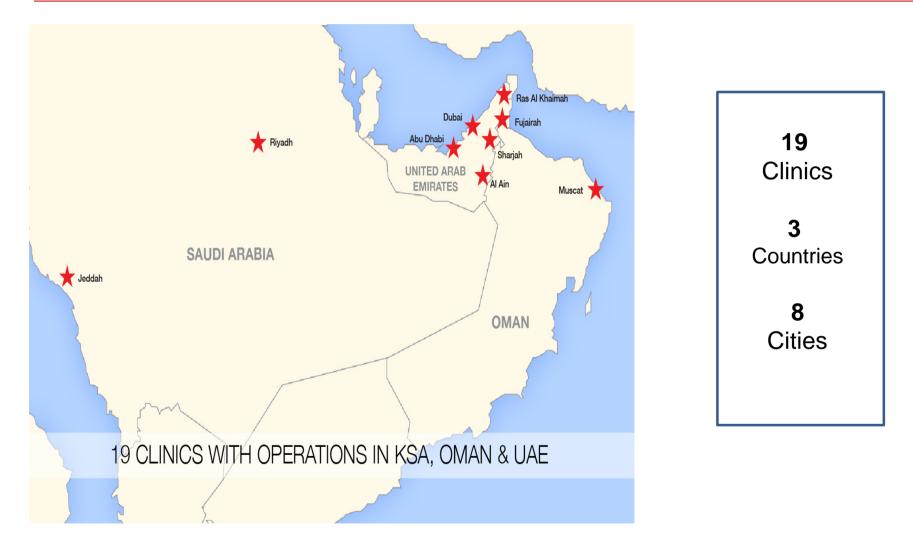


Kaya Middle East : Key Highlights

- Net Revenue at INR 426 Mn for Q1 FY 16 has grown by 14%. Same store growth (SSG) is 11%.
 - SSG @ constant currency for Q1 FY 16 is 5%
- Customer count has grown by 1%; Ticket size grew by 5% over Q1 FY 15
- EBIDTA of INR 60 Mn (14%) compared to EBIDTA of INR 49 Mn (13%) in Q1 FY 15, growth of 24%
 - Non recurring expenses like consumer research amounting to INR 6 Mn has been excluded
- PAT at INR 45 Mn (11%) as against INR 38 Mn (10%) in Q1 FY 15 grew by 19%
 - Additional depreciation of INR 5 Mn (growth of 48%) on account of investments in existing clinics
- Key Initiatives :
 - New technology investment done in June, to drive growth in coming quarters
 - 19 New SKUs added in product portfolio, Growth of 26% in Q1 FY 16
 - IT Investment support to provide operational excellence in service delivery

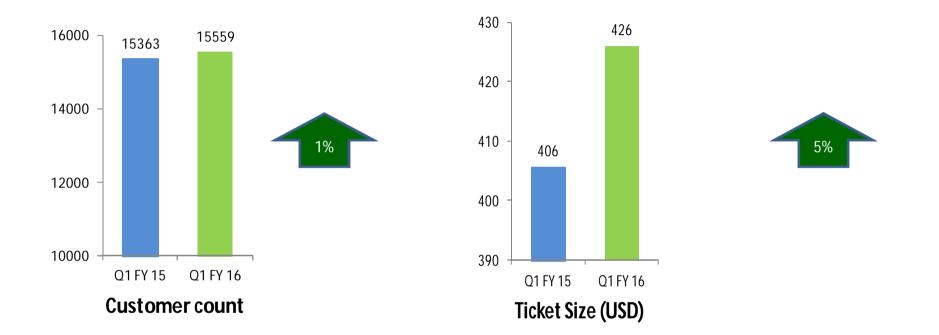


Our Presence





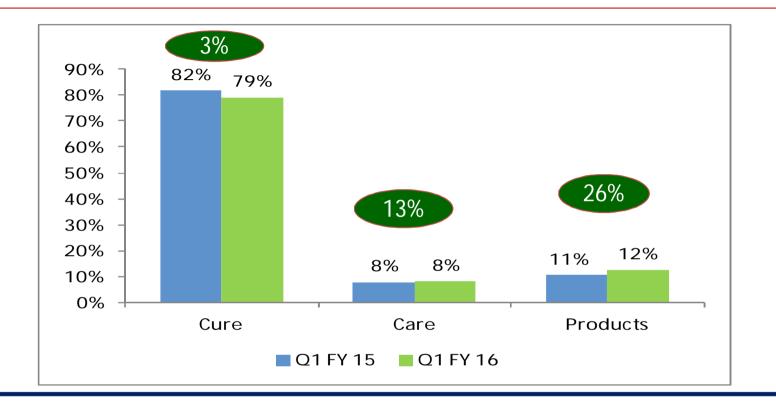
Operational Indicators – Middle East



- Customer count grew by 1% over LY.
- Ticket size grew by 5% majorly due to value growth.
 - Technology investment have helped to improve the Ticket size.



Category Mix % - KME Region



- Cure category has grown by 3% in Q1 FY 16.
- Care vertical grew by 13% in Q1 FY 16.
- Product category grew by 26% in Q1 FY 16 due to introduction of 19 new SKU's

On constant currency basis



Financials – Q1 FY 16





clinic

love what you see™


Financial Highlights : Kaya Group

Particulars (INR Mn)	Q1 FY 15	Q1 FY 16
Collection	819	921
Net Revenue	752	841
EBIDTA	45	33
Operating Margin	21	-4
Other Income	38	29
PAT before Exception	54	14
PAT post Exception	6	14

Note –

• EBIDTA & Operating Margin excludes Non recurring expenses like ESOP, consumer research amounting to INR 11 Mn.

• Exception in Q1 FY 15 represents KME SPA cancellation compensation amounting to INR 48 Mn





Financial Highlights : India

Particulars (INR Mn)	Q1 FY 15	Q1 FY 16
Collection	446	490
Net Revenue	378	416
EBIDTA	-1	-28
Operating Margin	-13	-48
Other Income	38	29
PAT	21	-24
Note –		

Note -

EBIDTA & operating Margin excludes non recurring expenses like ESOP, consumer research amounting to INR 5 Mn. ٠



Financial Highlights : Middle East

Particulars (INR Mn)	Q1 FY 15	Q1 FY 16
Collection	372	431
Net Revenue	374	426
EBIDTA	49	60
Operating Margin	38	44
PAT	38	38

Note –

• EBIDTA & Operating Margin excludes non recurring expenses like Consumer research amounting to INR 6 Mn.

21





In case of any clarifications please contact on

investorrelations@kayaindia.net



22





